1



Floor Mount Stainless Steel Sink

Model 7250



Columbia does not recommend use with harsh chemicals. **Product Compliance** NSF/ANSI 2 Food Equipment



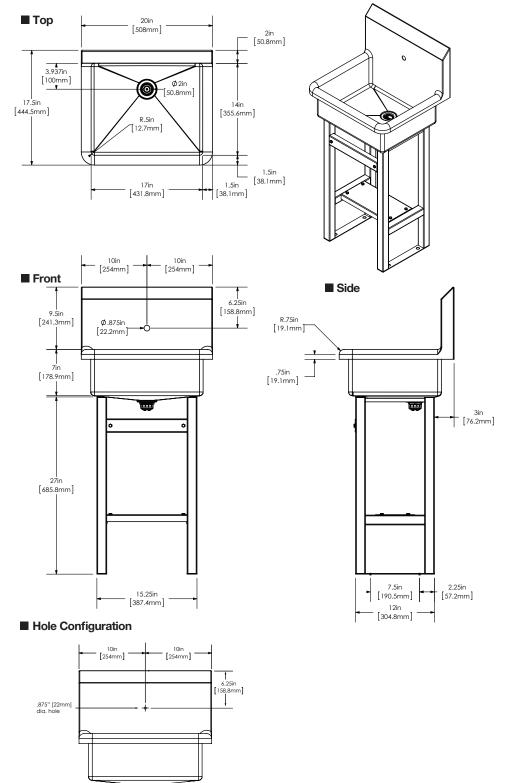
COLUMBIA SPECIFICATIONS

2

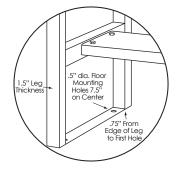
Parts List

 \Box (1) Floor mount sink

- \Box (1) Leg assembly set
- \square (6) Nuts, bolts and washers for leg assembly
- \square (4) Nuts and washers for connecting sink to leg assembly
- \Box (1) Strainer assembly with basket



Floor Mounting Detail



WARNING: Equipment that include faucets on this page may contain a chemical known to the State of California to cause cancer, birth defects or other reproductive harm.

COLUMBIA PRODUCTS 800.626.2117 • columbiasinks.com • info@columbiasinks.com

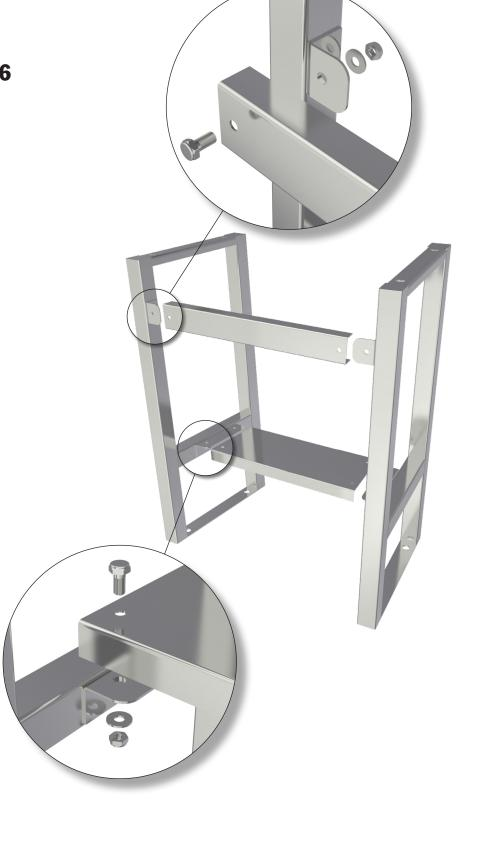
©2021 Columbia Products

COLUMBIA SPECIFICATIONS

3

Leg Assembly





COLUMBIA PRODUCTS

800.626.2117 • columbiasinks.com • info@columbiasinks.com

COLUMBIA SPECIFICATIONS

CARE AND MAINTENANCE

Care and Maintenance

Regular cleaning will preserve the appearance and integrity of the surface. Stainless steel can easily be cleaned and kept stain-free using various methods.

Recommendations:

- Clean with an abrasive cleaner like, Bon-Ami or Zud weekly or bi-weekly. Always scrub in the direction of the grain or polish lines. Another option is to use Baking soda. Make sure to rinse well and dry. Illustration A
- Most soaps and detergents contain chlorides, we recommend rinsing the stainless-steel sink with hot water after use, to prevent corrosion. Illustration B
- · Regularly dry your sink to prevent water and surface rust marks. Illustration C
- · Do not leave salt in the sink or near a saltwater environment.
- Use a quality stainless steel cleaner and follow cleaner instructions. Wipe along the grain (NOT against). Illustration D

Things to Avoid:

- · Avoid harsh abrasive cleaners and corrosive chemicals.
- Avoid abrasive scouring pads, carbon steel brushes and steel wool for cleaning as iron particles left behind can lead to rust.
- \cdot Avoid the use of oily rags or greasy cloths when wiping the surface. To avoid water spots, wipe dry after use.

Additional Tips:

- · Regularly drying your sink works wonders to prevent water and surface rust marks.
- · Wear rubber gloves when working with cleaners to protect your hands.
- · Never mix cleaners. Some products react to create dangerous gases.
- There are thousands of blended or compound cleaners on the market. Users are advised to contact suppliers of solvents for information on their applications on stainless steel.
- · DO NOT USE SOLVENTS in closed spaces or while smoking.
- · Note: Columbia does not recommend use with harsh chemicals.



Illustration A



Illustration B



Illustration C



Illustration D