1



5-Person Floor Mount Stainless Steel Wash Station

Model 510F0



COLUMBIA SPECIFICATIONS

FLOOR MOUNT WASH STATION

2

Parts List

 $\hfill\square$ (1) Floor mount wash station

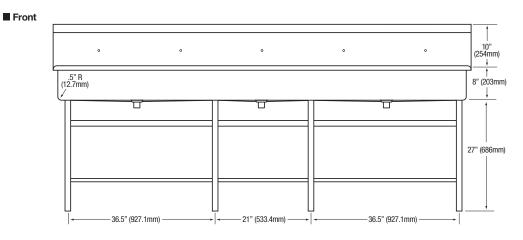
 $\square \left(1 \right)$ Leg assembly set

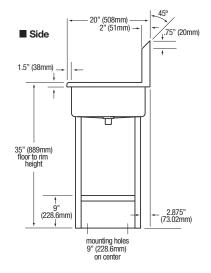
 \square (8) Nuts, bolts and washers for leg assembly

□ (18) Nuts and washers for connecting sink to leg assembly

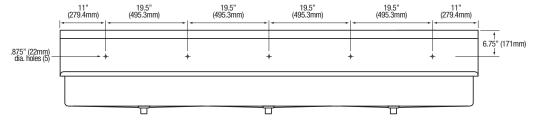
 \square (3) Strainer assembly with basket

🔳 Тор 100" (2540mm) 2" (51mm) –20.25" (514.35mm) – 29.75" (755.65mm) 29.75" (755.65mm) –20.25" (514.35mm)→ 10.25" (267 mm) 16.5" (407mm) \bigcirc \mathbb{O} T .5" R (12.7mm) 20" (508mm) 2" drain hole t 1.5" (38mm) -97" (2463.8mm) ⊷1.5" (38mm)

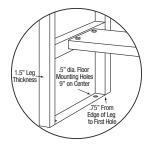




Hole Configurations



Floor Mounting Detail



WARNING: Equipment that include faucets on this page may contain a chemical known to the State of California to cause cancer, birth defects or other reproductive harm.

COLUMBIA PRODUCTS


800.626.2117 • columbiasinks.com • info@columbiasinks.com

COLUMBIA SPECIFICATIONS

FLOOR MOUNT WASH STATION

3

Leg Assembly



COLUMBIA SPECIFICATIONS

CARE AND MAINTENANCE

Care and Maintenance

Regular cleaning will preserve the appearance and integrity of the surface. Stainless steel can easily be cleaned and kept stain-free using various methods.

Recommendations:

- Clean with an abrasive cleaner like, Bon-Ami or Zud weekly or bi-weekly. Always scrub in the direction of the grain or polish lines. Another option is to use Baking soda. Make sure to rinse well and dry. Illustration A
- Most soaps and detergents contain chlorides, we recommend rinsing the stainless-steel sink with hot water after use, to prevent corrosion. Illustration B
- Regularly dry your sink to prevent water and surface rust marks. Illustration C
- · Do not leave salt in the sink or near a saltwater environment.
- Use a quality stainless steel cleaner and follow cleaner instructions. Wipe along the grain (NOT against). Illustration D

Things to Avoid:

- · Avoid harsh abrasive cleaners and corrosive chemicals.
- Avoid abrasive scouring pads, carbon steel brushes and steel wool for cleaning as iron particles left behind can lead to rust.
- Avoid the use of oily rags or greasy cloths when wiping the surface. To avoid water spots, wipe dry after use.

Additional Tips:

- · Regularly drying your sink works wonders to prevent water and surface rust marks.
- · Wear rubber gloves when working with cleaners to protect your hands.
- Never mix cleaners. Some products react to create dangerous gases.
- There are thousands of blended or compound cleaners on the market. Users are advised to contact suppliers of solvents for information on their applications on stainless steel.
- · DO NOT USE SOLVENTS in closed spaces or while smoking.
- · Note: Columbia does not recommend use with harsh chemicals.



Illustration A



Illustration B



Illustration C



Illustration D